Project Summary

Cable: 477 Kcmil, AAC 15kV Black 3 layer Messenger: 19 No.8 AW Spacer: RTL-15DM

Span: 396 feet Poles Added: 2

General Notes:

1. Weather Case NESC Heavy. Grade B Construction. See data in Sag Tension spreadsheet for details.


2. Wires displayed at 32°F, 1/2inch radial ice, creep.

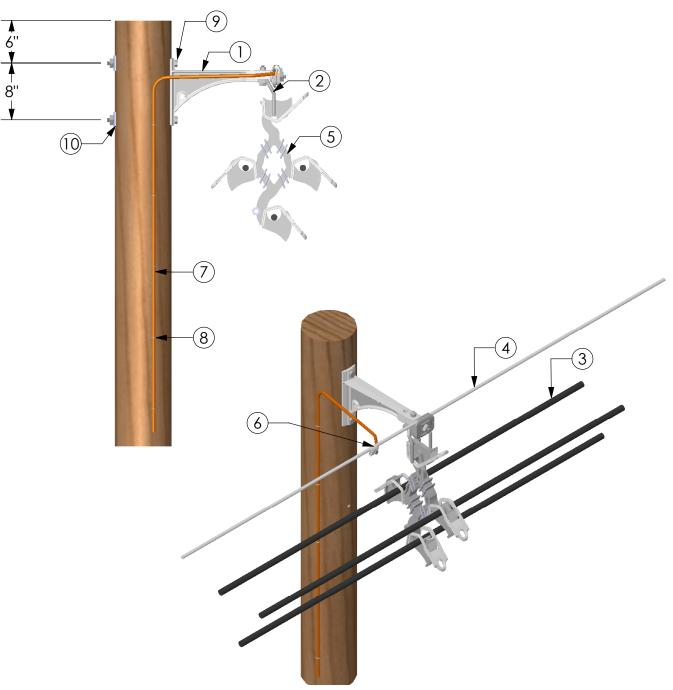
3. Messenger wire are assumed to act as the neutral, capacity equivalent to 1/0 AAC.

4. Elevation data is taken from USGS Basemap and Google Earth, coordinate system UTM Zone 19N in ft.

Messenger Cuts: 550

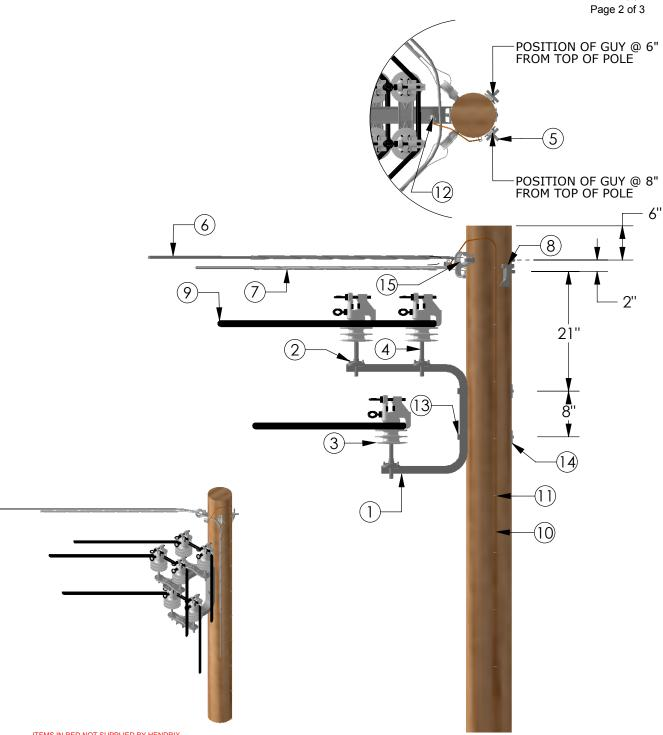
1 OF 2





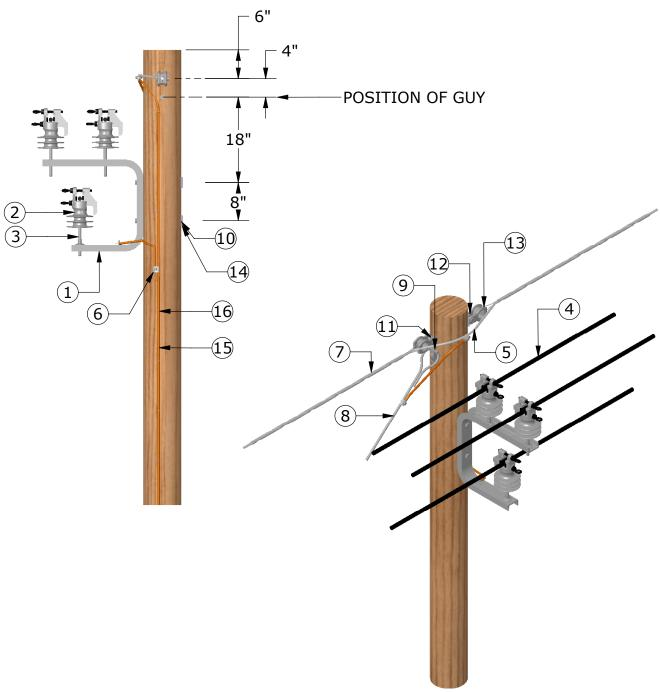
ITEMS IN RED NOT SUPPLIED BY HENDRIX

TTEM	DECCRIPTION	OTV	DESIGN PARAMETERS
ITEM		QTY	
1	MESSENGER BRACKET, HENDRIX TYPE BM-14	1] 15kV
2	STIRRUP, HENDRIX TYPE TS-1	1	
3	HENDRIX AERIAL CABLE, (SIZE AND VOLTAGE RATING AS REQUIRED)	AS REQ.	
4	MESSENGER (SIZE AND TYPE AS REQ.)	AS REQ.	TITLE
5	HENDRIX RTL-15 SPACER	AS REQ.	TYPICAL TANGENT CONSTRUCTION
6	CONNECTOR (SIZE AND TYPE AS REQUIRED)	1	
7	GROUND WIRE, SOFT DRAWN COPPER, SOLID, #6 AWG	AS REQ	DRAWING NO. REV
8	GROUND WIRE STAPLE	AS REQ	
9	MACHINE BOLT, 5/8" X REQ. LENGTH	2	AC1244-01 3
10	SQUARE WASHER, 2-1/4" X 2-1/4" X 3/16" MIN	2	1/25/11
			<i>H</i> endrix*
			AERIAL CABLE SYSTEMS
		53 OLD WILTON RD. • MILFORD, NH 03055 • 603-673-2040	



ITEMS IN RED NOT SUPPLIED BY HENDRIX

I I EIVI	S IN RED NOT SUPPLIED BY HENDRIX		
ITEM	DESCRIPTION	QTY	DESIGN PARAMETERS
1	ANGLE BRACKET, HENDRIX TYPE BA3 - 15	1	15kV
2	DOUBLE INSULATED PLATE, HENDRIX TYPE 2IP	3	61°-90° ANGLES
3	INSULATOR TYPE, HENDRIX HPI-15VTP	6	01 30 7110223
4	INSULATOR PIN, HENDRIX TYPE SSP-2	6	TITLE
5	EYEBOLT, 3/4" X REQ. LENGTH	2	CONSTRUCTION USING BA3-15 AND 2IP PLATES
6	MESSENGER (SIZE AND TYPE AS REQUIRED)	AS REQ	
7	PRESHAPED MESSENGER GRIP	2	
8	GUY HOOK, CONTINENTAL NO. GA-56X, OR EQUAL	2	DRAWING NO. REV
9	HENDRIX AERIAL CABLE (SIZE AND VOLTAGE AS REQUIRED)		AC1246-01 2
10	GROUND WIRE, SOFT DRAWN COPPER, SOLID, #6 AWG	AS REQ	DATE
11	GROUND WIRE STAPLE	AS REC	8/16/06
12	CONNECTOR (SIZE AND TYPE AS REQUIRED)	1	0/10/00
13	MACHINE BOLT 5/8" X REQ. LENGTH	2	
14	SQUARE WASHER, 2-1/4" X 2-1//4" X 3/16", MIN.	2	LIONARIV"
15	THIMBLE CLEVIS, HENDRIX TYPE HDTC	2	Hendrix
			AERIAL CABLE SYSTEMS
			53 OLD WILTON RD. • MILFORD, NH 03055 • 603-673-2040



ITEMS IN RED NOT SUPPLIED BY HENDRIX

I I E IVI	ITEMS IN RED NOT SUPPLIED BY HENDRIX					
ITEM	DESCRIPTION	QTY	DESIGN PARAMETERS			
1	ANGLE BRACKET, HENDRIX TYPE BA3-15	1	15kV			
2	INSULATOR, HENDRIX TYPE HPI-15VTP	3	TANGENT CONSTRUCTION			
3	INSULATOR PIN, HENDRIX TYPE SSP-2	3				
4	HENDRIX AERIAL CABLE, (SIZE AND VOLTAGE RATING AS REQ.)	AS REQ.	TITLE			
5	MESSENGER, (SIZE AND TYPE AS REQ.)	AS REQ	MESSENGER DEAD-END FOR LONG SPANS			
6	CONNECTORS, (SIZE AND TYPE AS REQ.)	AS REQ.				
7	PRESHAPED MESSENGER GRIP	2				
8	GUY STRAND, (SIZE AND TYPE AS REQ.)	1	DRAWING NO. REV			
9	GUY HOOK, CONTINENTAL NO. GA-56X, OR EQUAL	AS REQ	AC1249-01 2			
10	MACHINE BOLT, 5/8" X REQ. LENGTH	3	DATE			
11	EYE BOLT 3/4" X REQ. LENGTH	1	9/6/06			
12	EYE NUT 3/4" X REQ. LENGTH	1	3/0/00			
13	HEAVY DUTY THIMBLE CLEVIS, HENDRIX CATALOG NO. HDTC	2				
14	SQUARE WASHER, 2-1/4" X 2-1/4" X 3/16" MIN.	3	MONARIV			
15	GROUND WIRE, SOFT DRAWN COPPER, SOLID, #6 AWG MIN	4	Hendrix			
16	GROUND WIRE STAPLES	AS REQ	, – – – – – –			
			AERIAL CABLE SYSTEMS			
			53 OLD WILTON RD. • MILFORD, NH 03055 • 603-673-2040			